

Bays Sensor Technology

Spotlight on Parking

London Borough of Hounslow, 17th March 2015

Kieran Fitsall

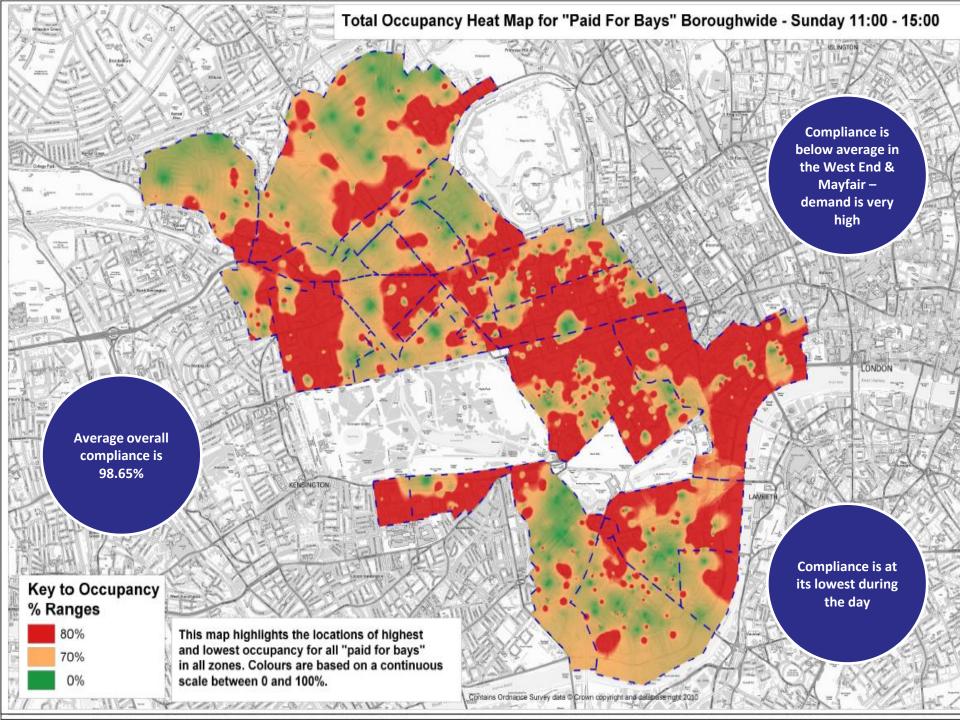
Head of Service Improvement & Transformation



About Westminster ...







The Westminster Parking Vision...

Easier to Park

Reduce enforcement cost base Increase cashless parking usage

Reduce congestion

Increase Customer Satisfaction

Analyse -Maximise bay occupancy. Evaluate Assess
impact of
interventions
of policy
change on
street

Plan Determine
service
requirements
and targets
for new
contract

Monitor -Monitor service performance against targets **Operational** -

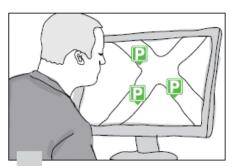
Free up
analyst time
to provide
more support
to decision
makers


Self Service -Promote self service for BAU information - Improve efficiency of operational systems Forecasting – Demand management & intelligent deployment

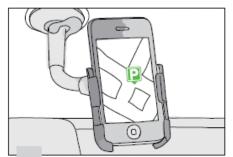
by managing the kerbside effectively.

<u>service. That assists</u>

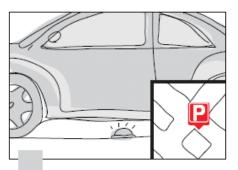
Realising our vision ...








Mobile devices give you real time info en route



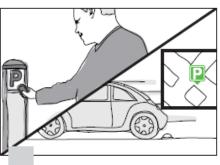
As you drive into the space, sensors will react and show that it is occupied



Pay for your space using contacless technology on your phone or credit card. Marshals know which bays are occupied



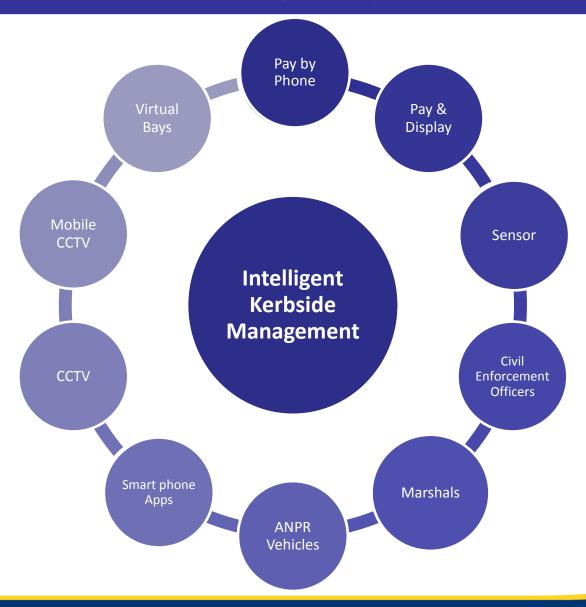
If you can't check en route, ask a marshal to show you where spaces are available



When you return you can 'swipe out' with your contactless payment sticker or card and drive away and your space will show as available immediately

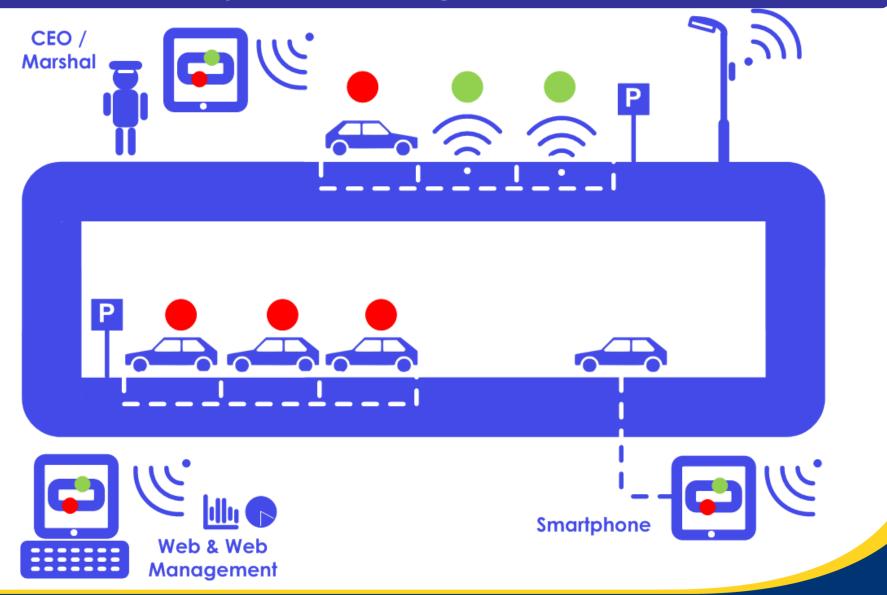


The Solution





Bay sensors ... high level solution





Proof of Concept ...





ParkRight... real time availability



Calculate parking charge based on arrival time and length of stay

Save favourite parking spaces

Directions to parking space

Share your parking location

Quickly find high availability

Apply filters to see only the bays you want to see

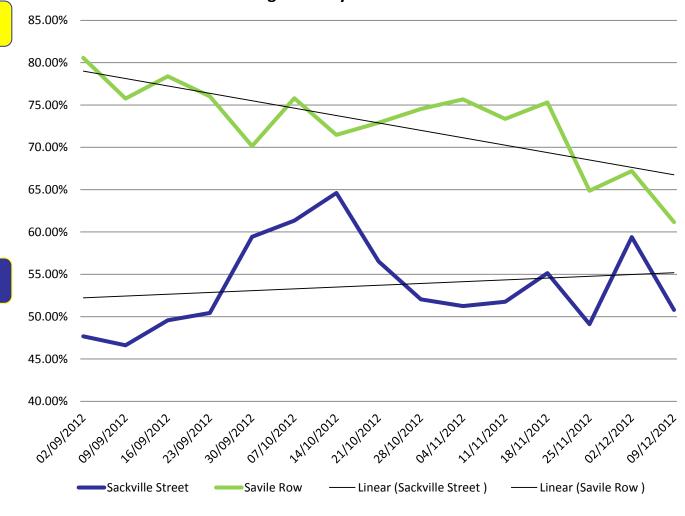


Rebalanced distribution of parking ...

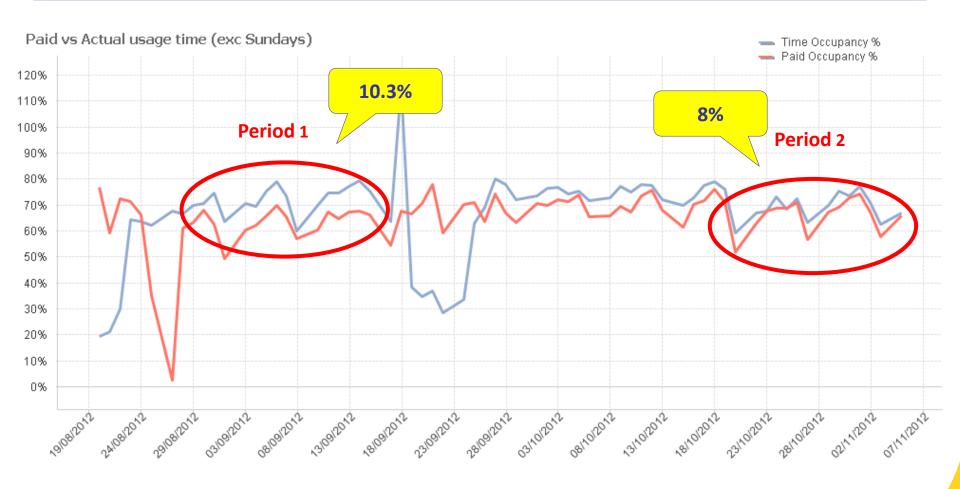




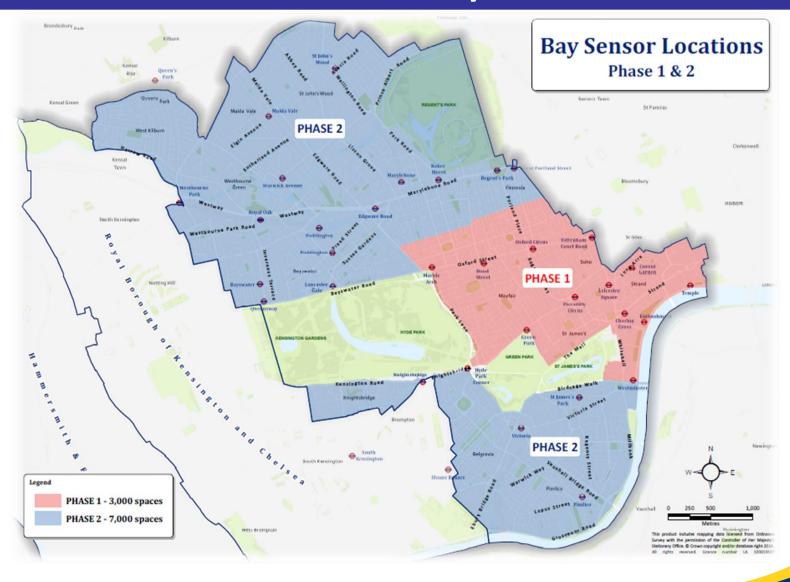
After...



Reduction in payment avoidance...



Phased roll out city wide ...



Consumer Engagement















The results so far ...

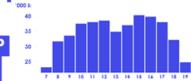
YES Customer
Behaviour change
Occupancy shift from one
location to another

Occupancy
51% Day
30% Night

455 million
Minutes Parked



3pm Busiest arrival time



75% Stays in Resident bays less that 30 min 7 million Vehicles Parked Locations Sensors Deployed



65 Min Average Stay

Max vehicles in one day in a single location (750 daily Avg)

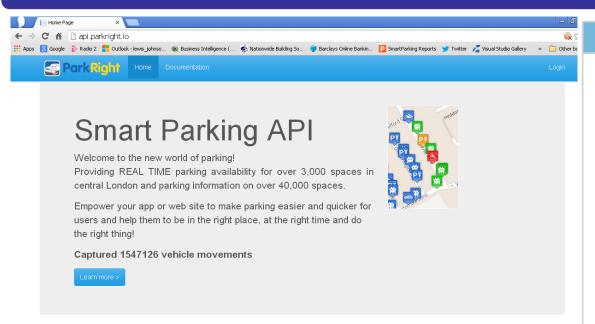
970+



120,000 downloads of ParkRight app



API Platform ...



application/json, text/json

Sample:





Next steps ...

Project evaluation:

Customer survey, benefit analysis – Spring 2015

Decision on Phase 2 – Spring/Summer 2015

RFID trial – Spring 2015







The future of Parking

